

## KENANGA FUTURES SDN BHD Company No. 353603-X

Fundamentals:
Hong Kong stocks erased losses after a late rally electric-car maker BYD before its expected record earnings. China's biggest lenders including Bank of China slumped, while HSBC weakened amid concerns about their loans to the nation's ailing property sector.

The Hang Seng Index closed little changed at 17,406.36 on Monday, after losing as much as 1 per cent. The Tech Index gained 1.3 per cent while the Shanghai Composite Index gained 0.1 per cent.

BYD climbed 0.2 per cent to HK\$246.20, overturning a drop of as much as 2 per cent as the carmaker prepares to publish its third quarter results. Tencent jumped 1 per cent to HK\$296, Alibaba climbed 0.7 per cent to HK\$83, while Hansoh Pharma surged 6.3 per cent to HK\$14.96 and Wuxi Biologics jumped 5.9 per cent to HK\$50.55.

Banks were a drag on the market. Industrial and Commercial Bank of China or ICBC slumped 3.6 per cent to HK\$3.71 and China Construction Bank lost 2.2 per cent to HK\$4.46. Bank of China weakened 1.8 per cent to HK\$2.71 and HSBC retreated 1.5 per cent to HK\$57.20.

Both Bank of China and HSBC missed market estimates for last quarter, their report cards today showed.

The Hang Seng Index has dropped 2.3 per cent this month, set for a third straight monthly loss amid China's shaky economic recovery and rising geopolitical tensions in the Middle East. Foreign investors have sold more than 160 billion yuan of A shares in the past three months, according to Stock Connect data.

Caution on banks prevailed after rival lender Standard Chartered last week reported worse-than-expected earnings for the third quarter because of high impairment charges related to its lending to mainland Chinese developers. Some 57 per cent of Chinese companies missed expectations in their third-quarter earnings so far, Goldman Sachs said in a report last week.

HSBC set aside US\$1.1 billion in expected credit losses and other credit impairment charges, in line with the same quarter in 2022, including about US\$500 million tied to to China's commercial real estate sector. Standard Chartered booked US\$294 million of impairment, a 37 per cent increase from a year earlier, including US\$186 million in the same sector.

Elsewhere, Guangdong Decro Film New Materials surged 140 per cent to 75.98 yuan on its first day of trading in Shenzhen.

Major Asian markets were mixed. South Korea's Kospi gained 0.3 per cent while Australia's S&P/ASX 200 lost 0.8 per cent and Japan's Nikkei 225 dropped 1 per cent.

(Source: South China Morning Post)

Contracts	Cng	Sett	High	Low
H. SENG FUT OCT 23	-77	17333	17441	17175
H. SENG FUT NOV 23	48	17479	17504	17190
H. SENG FUT DEC 23	52	17545	17568	17266
H. SENG FUT MAR 24	-77	17333	17441	17175
MINI H. SENG FUT OCT 23	-77	17333	17440	17179
MINI H. SENG FUT NOV 23	48	17479	17504	17200
MINI H. SENG FUT DEC 23	52	17545	17571	17268
MINI H. SENG FUT MAR 24	-77	17333	17440	17179
HSCEI FUT OCT 23	-59	5922	6000	5890
HSCEI FUT NOV 23	-14	5996	6028	5918
HSCEI FUT DEC 23	-14	6025	6054	5930
HSCEI FUT MAR 24	-59	5922	6000	5890
MINI HSCEI FUT OCT 23	-59	5922	5999	5893
MINI HSCEI FUT NOV 23	-14	5996	6029	5919
MINI HSCEI FUT DEC 23	-14	6025	6040	5955
MINI HSCEI FUT MAR 24	-59	5922	5999	5893

Major HSI Constituent Stocks	Close	Change	High	Low
*AIA Group Ltd	68.7	0	68.9	67.35
**Tencent Holdings Ltd	295.4	2.6	297.8	290.8
*HSBC Holdings PLC	57.2	-0.85	58.75	56.8
**China Construction Bank Corp	4.48	-0.08	4.56	4.4
**Ping An Insurance Group	40.4	-0.2	40.85	39.65
**Meituan	114	1	115.5	111.1
*Hong Kong Exchanges & Clearing Ltd	280	2	280.2	275
**Alibaba Group Holdings Ltd	81.85	-0.55	82	80.7
**Xiaomi Corp	14.32	0.8	14.36	13.42
**ICBC	3.74	-0.11	3.86	3.68

Major HSCEI Constituent Stocks	Close	Change	High	Low
*Wuxi Biologics Cayman Inc	50.5	2.75	51.2	47.95
**China Mobile Ltd	61.95	-0.9	62.7	61.4
**Bank of China Ltd	2.73	-0.03	2.77	2.69
*Techtronic Industries Co Ltd	72.85	1.6	73.3	70.8
*CK Hutchison Holdings Ltd	39.85	0.2	39.9	39.4
*Link REIT	36.4	0.3	36.4	35.7
*CLP Holding Ltd	57.8	0	57.95	57.25
**Geely Automobile Holdings Ltd	9	0.08	9.03	8.82
**CNOOC Ltd	12.86	-0.46	13.28	12.72
**ANTA Sports Products Ltd	90.7	0.85	90.95	88.2

Global Equity Indices	Close	Change	High	Low
Hang Seng	17406.36	7.63	17406.4	17225.65
HSCEI	5960.33	-18.68	5972.03	5897.6
Shanghai Comp Index	3021.55	3.769	3028.26	3002.348
Nikkei 225	30697	-294.73	30762.5	30538.29
KOSPI	2310.55	7.74	2317.75	2292.34
S&P/ASX200	6772.93	-53.932	6829.5	6751.3
DJIA	32929	511.37	33003	32537.54
S&P 500	4166.82	49.45	4177.47	4132.94
NASDAQ	12789.5	146.47	12843	12691.56
DAX	14716.5	29.13	14798	14678.73
CAC	6825.07	0.44	6854.6	6809.84
FTSE100	7327.39	36.11	7361.5	7291.28

## HONG KONG INDEX FUTURES DAILY PREVIEW Date Prepared: 31/Oct/2023



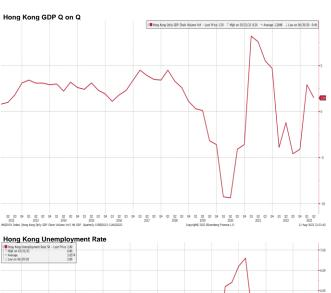


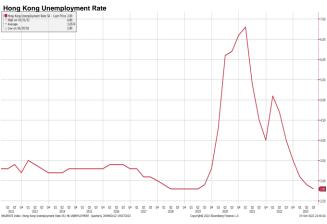
<u>s</u>		
17593	2nd Resistance:	17853
17073	2nd Support:	16813
-190.693		
-9.49252		
45.3745		
nina Enterprise		
6011	2nd Resistance:	6100
5833	2nd Support:	5744
-74.217		
-2.349		
	17073 -190.693 -9.49252 45.3745 nina Enterprise 6011 5833 -74.217	17073 2nd Support: -190.693 -9.49252 45.3745 -inia Enterprise 6011 2nd Resistance: 5833 2nd Support: -74.217

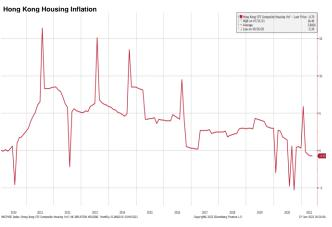
Noi.	44.5740					
Strategy:						
Mini Hang Seng:	Long: Profit target:	Stop-loss:	Long:	Profit target:	Stop-loss:	
	17073 17244	16988	16813	16981	16729	
	Short: Profit target:	Stop-loss:	Short:	Profit target:	Stop-loss:	
	17593 17417	17681	17853	17674	17942	
Mini Hang Seng	Long: Profit target:	Stop-loss:	Long:	Profit target:	Stop-loss:	
China Enterprise:	5833 5892	5804	5744	5802	5716	
	Short: Profit target:	Stop-loss:	Short:	Profit target:	Stop-loss:	
	6011 5951	6041	6100	6039	6130	

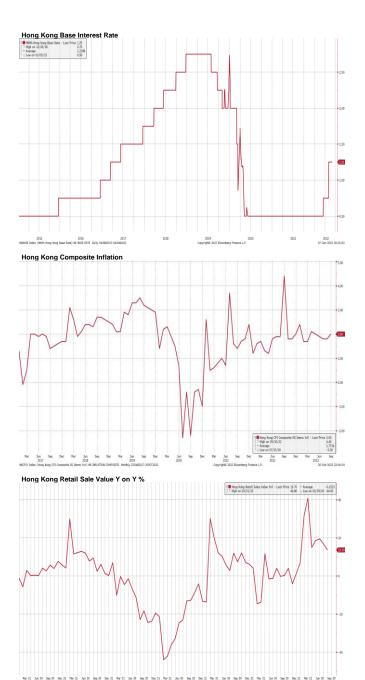
Hong Kong Economi	c Releases	Period	Survey	Actual	Prior	Revised
10/31/2023 16:30	GDP YoY	3Q A	5.20%		1.50%	
10/31/2023 16:30	GDP SA QoQ	3Q A	1.50%		-1.30%	
10/31/2023	Money Supply M1 HKD YoY	Sep			-18.80%	
10/31/2023	Money Supply M2 HKD YoY	Sep			1.40%	
10/31/2023	Money Supply M3 HKD YoY	Sep			1.40%	
10/31/2023	Budget Balance HKD	Sep			-39.1b	
11/01/2023 16:30	Retail Sales Value YoY	Sep	13.80%		13.70%	
11/01/2023 16:30	Retail Sales Volume YoY	Sep	10.90%		11.00%	
11/03/2023 08:30	S&P Global Hong Kong PMI	Oct			49.6	

China Economic Releases		Period	Survey	Actual	Prior	Revised
10/30/2023 10:00	Bloomberg Oct. China Economic Survey					
10/31/2023 09:30	Composite PMI	Oct			52	
10/31/2023 09:30	Manufacturing PMI	Oct	50.2		50.2	
10/31/2023 09:30	Non-manufacturing PMI	Oct			51.7	
11/01/2023 09:45	Caixin China PMI Mfg	Oct	50.8		50.6	
11/03/2023 09:45	Caixin China PMI Composite	Oct			50.9	
11/03/2023 09:45	Caixin China PMI Services	Oct			50.2	
11/03/2023	BoP Current Account Balance	30 P			\$64.7b	









(Source: Bloomberg)

Kenanga Futures Sdn Bhd (353603-X)
Dealing Desk: (603) 2172 320 Fax: (603) 2172 2729 Email: futures@kenanga.com.my
Disclalmer: This document has been prepared for general circulation based on information obtained from sources believed to be reliable but we do not make any representations as to its accuracy or completeness.
Any recommendation contained in this document does not have regard to the specific investment objectives, financial background and the particular needs of any person who may read this document.
This document is for the information of addressees only and is not to be taken in substitution for the exercise of judgement and assessment by addressees in relation to any investment decision.
Kenanga Futures Sdn Bhd accepts no liability whatsoever for any direct or consequential loss arising from any use of this document or any solicitations of an offer to buy or sell any securities/underlying securities.
Kenanga Futures Sdn Bhd and its associates, their directors, and/or employees may have positions in, and may effect transactions in securities/underlying securities mentioned herein from time to time in the open market or otherwise, and may receive brokerage fees or act as principal or agent in dealings with respect to these companies.

and may receive brokerage fees or act as principal or agent in dealings with respect to these companies.